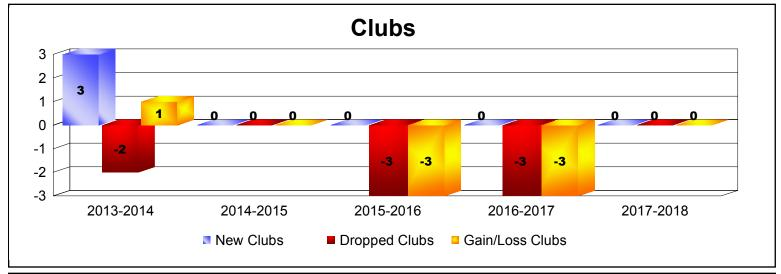
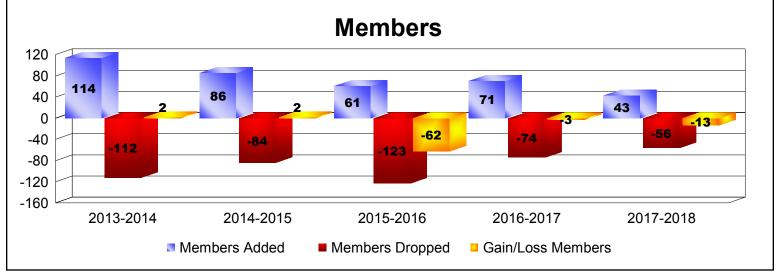
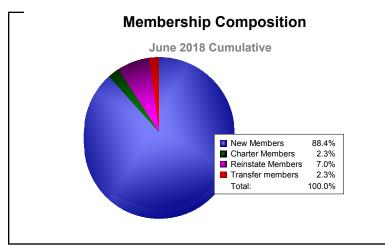
District J 2

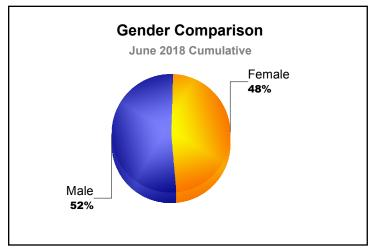
As of June 2018 Cumulative

Year	New Clubs	Dropped Clubs	Gain/ Loss Clubs	New Members	Charter Members	Reinstate Members	Transfer Members	Total Member Added	Total Members Dropped	Gain/ Loss Members
2013-2014	3	-2	1	45	65	2	2	114	-112	2
2014-2015	0	0	0	76	1	3	6	86	-84	2
2015-2016	0	-3	-3	50	0	9	2	61	-123	-62
2016-2017	0	-3	-3	66	1	1	3	71	-74	-3
2017-2018	0	0	0	38	1	3	1	43	-56	-13
Average	1	-2	-1	55	14	4	3	75	-90	-15









MBR0065 Page 1 of 1 8/27/2018 9:27:45AM